Session 13: Passenger Rail as a Healthcare Lifeline

- Breck Lebegue MD MPH, WA Physicians for Social Responsibility
 - Health Consequences of Transport Policy Choices
- Anna Zivarts, Disability Mobility Initiative
 - When Driving is Not An Option
- Martin Charlo, Confederated Salish & Kootenai Tribes
 - Early Effects of Rail on the Tribes in Montana, and present lack of access to health care
- HollyAnna Littlebull, Yakama Nation
 - Treaty Rights to Rail: The Health Effects of Lack of Access to Transport
- Gleb Sych, Pacific NW University School of Osteopathic Medicine
 - Lack of Transport to Medical Care—a survey of central WA health providers

Health Consequences of Tranport Policy Choices

Breck Lebegue MD MPH www.wpsr.org/transportation GNWPRS October 8-9, 2024



Overview

If we do what we did, we'll get more of what we got Environment determines our health Transport choices affect our health "You can't get there from here" by rail, to work or clinic Medical evacuation after disaster

Expanded rail in WA can support healthy communities



Negative Impacts of Freight do not Outweigh Economic Benefits

 Entire system is powered by diesel creates significant air pollution

REC

- Transportation is a leading contributor to Global Climate Change
- Significant traffic congestion, damage to infrastructure
- Unsustainable economic development
- Industry quickly automating what will impact be to employment?
- Environmental racism facilities concentrated in Black and Brown neighborhoods
- We need a Just Transition extractive economy to regenerative



Vehicle pollution from Seattle to Tacoma (WA Dept of Health)

PM 2.5 on the I 5 corridor



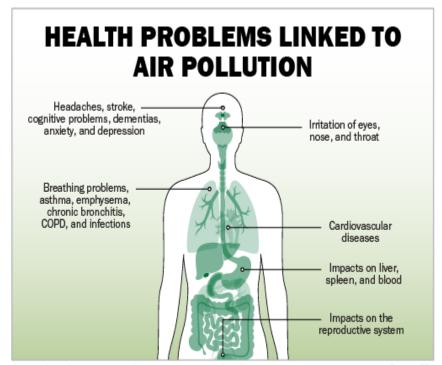
NOX on the I 5 corridor



PM 2.5 Health Effects

PARTICLES AND THEIR RELATIVE SIZES

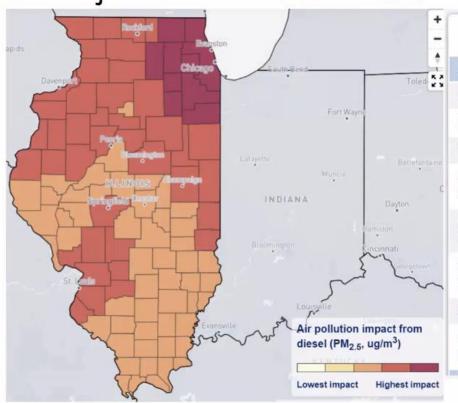
Single Particle	Average Diameter (in microns)
Human hair	50 to 70
Salt	60
PM10 (includes dust, pollen, and mold)	<10
Respiratory droplet (can carry smaller particles)	5 to 10
PM2.5 (includes combustion particles, organic compounds)	2.5
Bacterium	1 to 2
Smoke	0.4 to 0.7
Coronavirus	0.1 to 0.5



REC


Why does diesel pollution matter?

Projected diesel health impacts in Illinois




State Statistics Annual Projected Impacts in 2023: Health		
Heart Attacks	199	# of heart attacks
Acute Bronchitis	264	# of cases
Upper Respiratory Symptoms	4,788	# of cases
Lower Respiratory Symptoms	3,357	# of cases
Emergency Room Visits, Asthma	129	# of visits
Asthma Exacerbation	5,003	# of cases
Lifetime Cancer Risk Per Million	≥ 276	# of cases per million people


Why not take a cruise for some fresh sea breezes?



• (cue 'Jaws' music....)

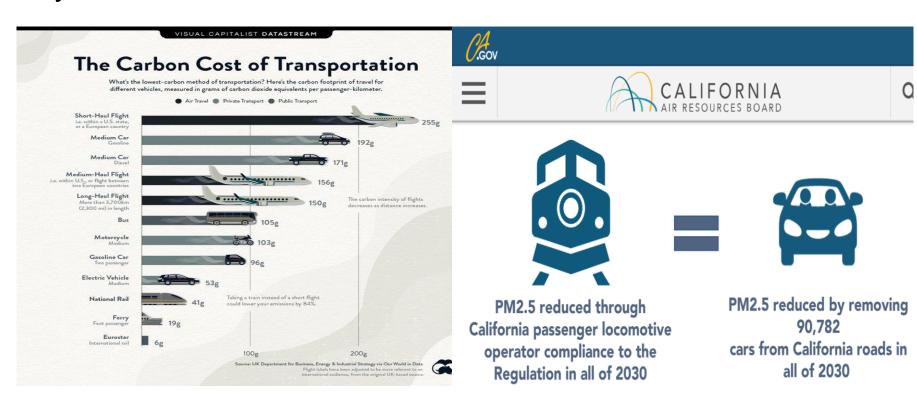
2 hours later: wildfire smoke PM 2.5 from WA & BC fires





Fly or drive?

Trains are better



WPSR Climate & Health Report

Comprehensive Assessment of Climate & Health in WA https://www.wpsr.org/waclimatehealth2022

- ☐ High Risk: kids, pregnant, elderly, chronically ill, BIPOC, poor
- ☐ Key strategies to **protect health**:
 - ☐ Transition *away from fossil fuels* to renewable energy sources
 - ☐ Maximize energy efficiency, Minimize waste → *Trains are ideal*
 - □ Rapid mode-shift from roads to electric rail, for our health
- ☐ Walk or bike to rail & transit: less pollution, more exercise
- □ **EV** cars, buses, trucks/vans—especially for last-mile deliveries



Oil-fired dinosaurus to Sun-powered Aptera




New WA State Medical Association policy a/o Sep 30!

"WSMA supports rail & non-single-occupancyvehicle transportation that reduces pollution and greenhouse gas emissions, mitigates climate changes, improves mobility, and promotes healthier, sustainable communities" (New policy)



Medical Evacuation Trains after war or disaster (100 yrs ago)



Hiawatha can connect central WA to health care



- Medical 'specialty desert' mid-WA
- Train Pasco→Spokane/back: 3 d
- Fix: get docs or patients to health care & back in 1 day
- Doctors go to Central WA clinic?
 - Commute to work on a train
- Patients to Big City clinics
 - Spokane or Seattle
- Pasco to Spokane:
 - 135 mi (2 hrs by car)
- Yakima to Seattle by *Hiawatha*:
 - 150 miles (2.5 hrs by car)

What do you call 1000 Teslas on a Texas highway?







www.wpsr.org



wpsr@wpsr.org



206.547.2630



2524 16th Avenue S, #300 Seattle, WA 98144